# Victaulic<sup>®</sup> FireLock<sup>™</sup> Series FL-SR/C Standard Coverage, Standard Response Concealed Pendent Sprinklers K5.6 (8.1)









# 1.0 PRODUCT DESCRIPTION

STANDARD RESPONSE CONCEALED PENDENT SPRINKLERS				
SIN	V5653	V3801	V3807	
ORIENTATION	Concealed Pendent	Concealed Pendent	Concealed Pendent	
K-FACTOR <sup>1</sup>	5.6 lmp./8.1 S.I.	5.6 lmp./8.1 S.I.	5.6 lmp./8.1 S.I.	
CONNECTION	½" NPT/15mm BSPT	½" NPT/15mm BSPT	1/2" NPT/15mm BSPT	
MAX. WORKING PRESSURE	175 psi (1200 kPa)	175 psi (1200 kPa)	300psi (2068 kPa)	
ESCUTCHEON	Concealed	Concealed	Concealed	
GLOBE RE-DESIGNATED	GL5653	_	_	
GLOBE EQUIVALENT	_	GL5654	GL5655	

AVAILABLE WRENCHES					
SPRINKLER	1" ADJ Concealed	V38 Concealed	V38 Concealed		
PENDENT					

CLEAN ROOM GASKET				
SPRINKLER	1" ADJ Concealed	V38 Concealed	V38 Concealed	
PENDENT				

Factory Hydrostatic Test: 100% @ 500 psi/3447 kPa/34 bar

Min. Operating Pressure: UL/FM: 7psi/48 kPa/.5 bar

**Temperature Rating:** See tables in section 2.0

<sup>1</sup> For K-Factor when pressure is measured in bar, multiply S.I. units by 10.0.



# 2.0 CERTIFICATION/LISTINGS









		APPROVALS	S/LISTINGS		
SIN	V5653	COVER PLATE	V3801	V3807	COVER PLATE
Nominal K Factor Imperial	5.6	_	5.6	5.6	_
Nominal K Factor S.I. <sup>2</sup>	8.1	-	8.1	8.1	-
Orientation	Pendent	_	Pendent	Pendent	_
Escutcheon	Concealed	-	Concealed	Concealed	_
	Approved Temperature Ratings F°/C°				
cULus	135°F/57°C 155°F/68°C 175°F/79°C 200°F/93°C	135°F/57°C 135°F/57°C   155°F/68°C 155°F/68°C 155°F/68°C	135°F/57°C 155°F/68°C 175°F/79°C 200°F/93°C	135°F/57°C 155°F/68°C 175°F/79°C 200°F/93°C	135°F/57°C 135°F/57°C 165°F/74°C 165°F/74°C
LPCB	-	-	155°F/68°C 175°F/79°C 200°F/93°C	_	138°F/59°C 165°F/74°C 165°F/74°C
CE	-	-	155°F/68°C 175°F/79°C 200°F/93°C	_	138°F/59°C 165°F/74°C 165°F/74°C
CCC ZSTDY-15			155°F/68°C		135°F/57°C

	Al	PPROVALS/LISTINGS WIT	TH CLEAN ROOM GASK	ET	
SIN	V5653 <sup>3</sup>	COVER PLATE	V3801	V3807	COVER PLATE
Nominal K Factor Imperial	5.6	-	5.6	5.6	-
Nominal K Factor S.I. <sup>2</sup>	8.1	-	8.1	8.1	_
Orientation	Pendent	_	Pendent	Pendent	_
Escutcheon	Concealed	-	Concealed	Concealed	_
	Approved Temperature Ratings F°/C°				
cULus	135°F/57°C 155°F/68°C 175°F/79°C 200°F/93°C	135°F/57°C 135°F/57°C   155°F/68°C 155°F/68°C 155°F/68°C	135°F/57°C 155°F/68°C 175°F/79°C 200°F/93°C	135°F/57°C 155°F/68°C 175°F/79°C 200°F/93°C	135°F/57°C 135°F/57°C 165°F/74°C 165°F/74°C

 $<sup>^{2}\,\,</sup>$   $\,$  For K-Factor when pressure is measured in Bar, multiply S.I. units by 10.

### NOTES

- Listings and approval as of printing.
- New York City Acceptance All UL Listed and/or FM Approved sprinklers acceptable to NYC per section 28-113 of the Administrative Code and the OTCR Rule.



 $<sup>^{\</sup>rm 3}$   $\,$  Clean room gasket only available with 2 3/4" diameter cover plate.

### 3.0 SPECIFICATIONS - MATERIAL

**Deflector:** Bronze

**Bulb Nominal Diameter:** 5.0 mm

Load Screw: Brass
Pip Cap: Brass

Spring Seal: PTFE coated Beryllium nickel alloy

Frame: Brass

Concealed Cup: Steel
Cover Plate: Steel

Lodgement Spring: Stainless Steel

Pin: Stainless Steel

Installation Wrench: Ductile Iron

**Sealing Gasket:** White nitrile (CLEAN ROOM USE ONLY)

**Cover Plate Finishes:** 

Chrome plated

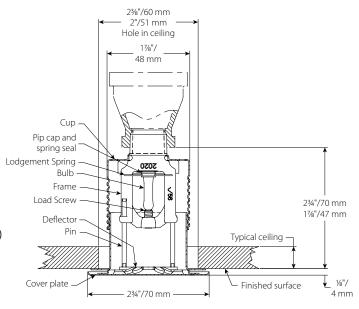
· White painted

Flat black painted

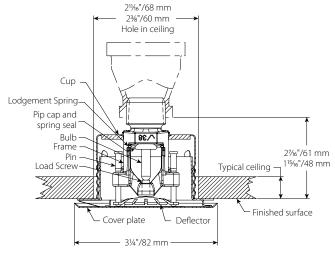
Custom painted

### NOTE

• For cabinets and other accessories refer to separate sheet.



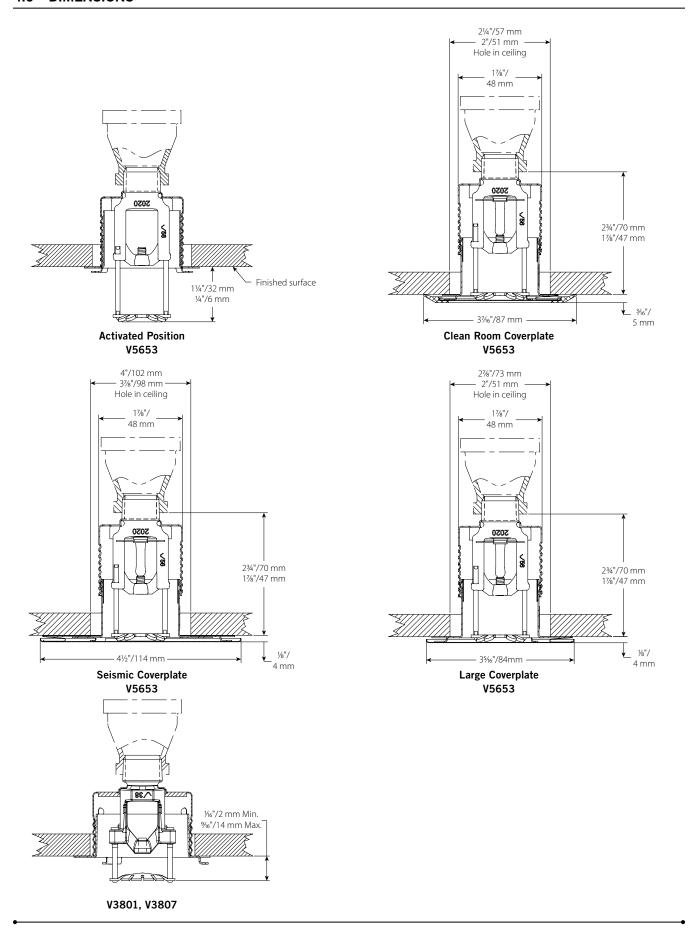
V5653



V3801, V3807



## 4.0 DIMENSIONS



### 5.0 PERFORMANCE

Sprinkler is to be installed and designed as per NFPA, FM Datasheets, or any local standards.

### 6.0 NOTIFICATIONS











# **WARNING**

- Read and understand all instructions before attempting to install any Victaulic products.
- Always verify that the piping system has been completely depressurized and drained immediately prior to installation, removal, adjustment, or maintenance of any Victaulic products.
- Wear safety glasses, hardhat, and foot protection.

Failure to follow these instructions could result in death or serious personal injury and property damage.

- These products shall be used only in fire protection systems that are designed and installed in accordance with current, applicable National Fire Protection Association (NFPA 13, 13D, 13R, etc.) standards, or equivalent standards, and in accordance with applicable building and fire codes. These standards and codes contain important information regarding protection of systems from freezing temperatures, corrosion, mechanical damage, etc.
- The installer shall understand the use of this product and why it was specified for the particular application.
- The installer shall understand common industry safety standards and potential consequences of improper product installation.
- It is the system designer's responsibility to verify suitability of materials for use with the intended fluid media within the piping system and external environment.
- The material specifier shall evaluate the effect of chemical composition, pH level, operating temperature, chloride level, oxygen level, and flow rate on materials to confirm system life will be acceptable for the intended service.

Failure to follow installation requirements and local and national codes and standards could compromise system integrity or cause system failure, resulting in death or serious personal injury and property damage.

### 7.0 REFERENCE MATERIALS

**Ratings**: All glass bulbs are rated for temperatures from -67°F/-55°C.

1-40: Victaulic FireLock™ Automatic Sprinklers Installation and Maintenance Instructions

I-V9: Style V9 Victaulic FireLock™ IGS™ Installation-Ready™ Sprinkler Coupling Installation Instructions

### User Responsibility for Product Selection and Suitability

Each user bears final responsibility for making a determination as to the suitability of Victaulic products for a particular end-use application, in accordance with industry standards and project specifications, as well as Victaulic performance, maintenance, safety, and warning instructions. Nothing in this or any other document, nor any verbal recommendation, advice, or opinion from any Victaulic employee, shall be deemed to alter, vary, supersede, or waive any provision of Victaulic Company's standard conditions of sale, installation guide, or this disclaimer.

### Intellectual Property Rights

No statement contained herein concerning a possible or suggested use of any material, product, service, or design is intended, or should be constructed, to grant any license under any patent or other intellectual property right of Victaulic or any of its subsidiaries or affiliates covering such use or design, or as a recommendation for the use of such material, product, service, or design in the infringement of any patent or other intellectual property right. The terms "Patented" or "Patent Pending" refer to design or utility patents or patent applications for articles and/or methods of use in the United States and/or other countries.

### Note

This product shall be manufactured by Victaulic or to Victaulic specifications. All products to be installed in accordance with current Victaulic installation/assembly instructions. Victaulic reserves the right to change product specifications, designs and standard equipment without notice and without incurring obligations.

### Installatio

Reference should always be made to the Victaulic installation handbook or installation instructions of the product you are installing. Handbooks are included with each shipment of Victaulic products, providing complete installation and assembly data, and are available in PDF format on our website at www.victaulic.com.

### Warranty

Refer to the Warranty section of the current Price List or contact Victaulic for details.

### Trademarks

*Victaulic* and all other Victaulic marks are the trademarks or registered trademarks of Victaulic Company, and/or its affiliated entities, in the U.S. and/or other countries.

